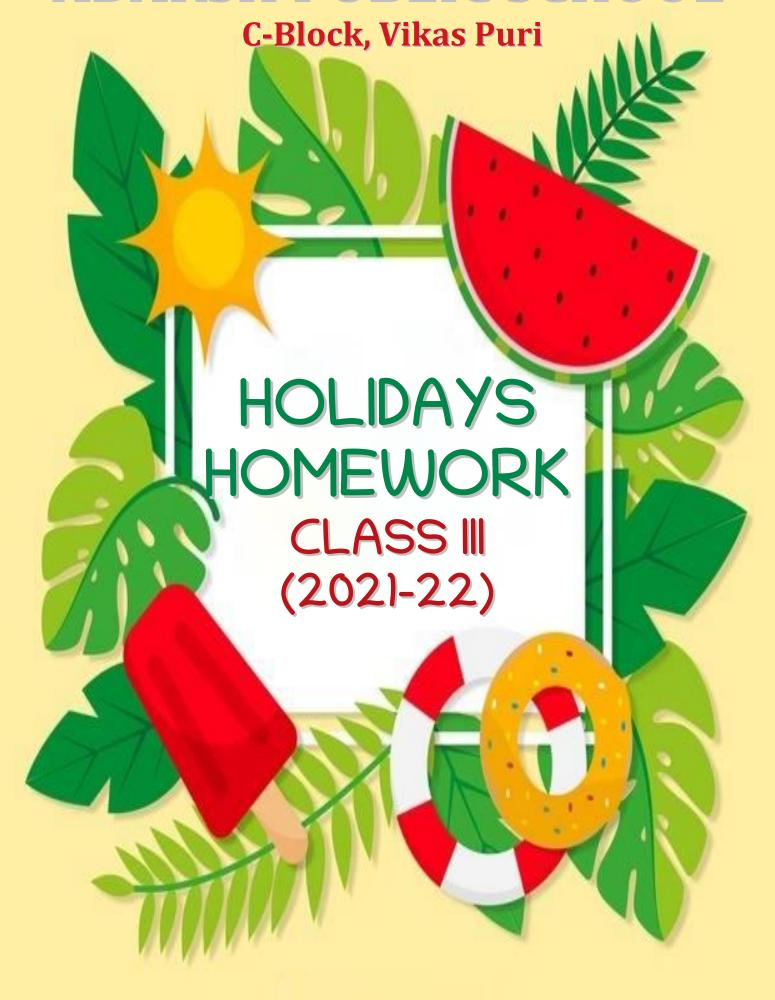
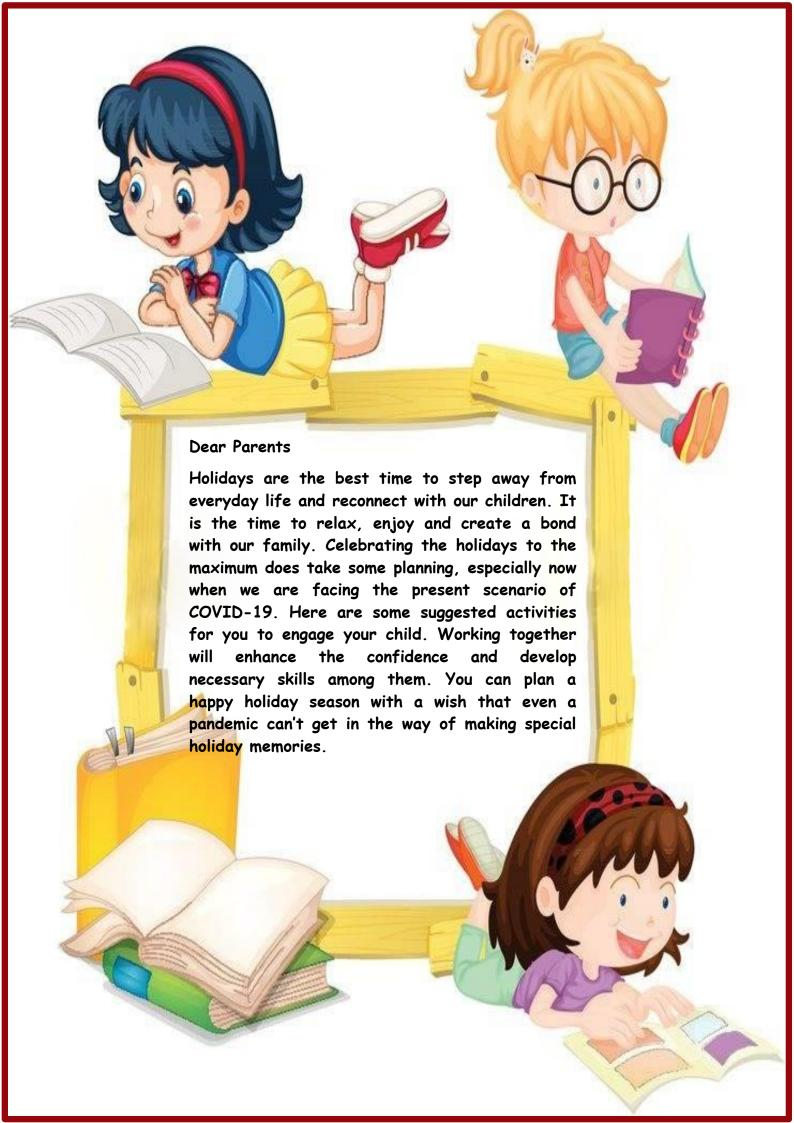
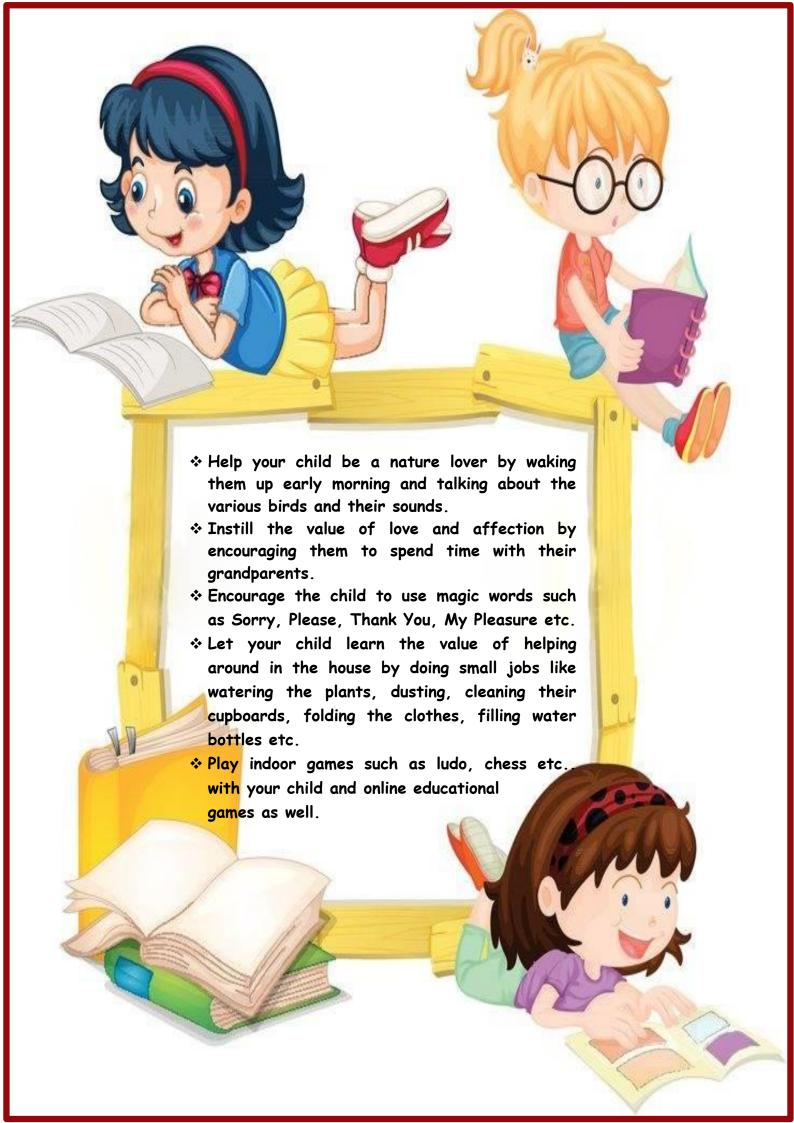
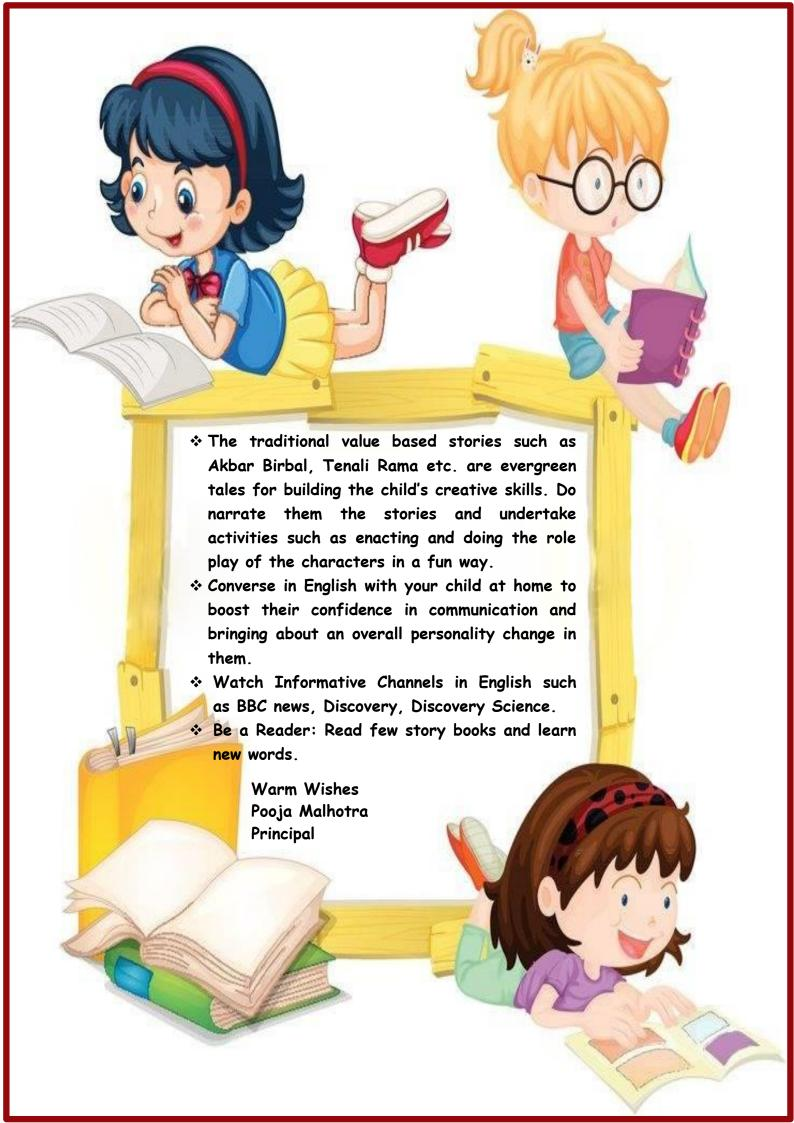
ADARSH PUBLIC SCHOOL









GENERAL INSTRUCTIONS:

- Holidays' homework should be done in the respective notebooks.
- Revise the syllabus done so far.

ENGLISH

- 1. Jack bought a new refrigerator. He is bit confused what all things to be kept inside it. Help him in making the list from the given items to fill his refrigerator. Also read the Poem 'Deep in Our Refrigerator' from the coursebook (Page 12) and answer the following questions:
 - a. What is the purpose of a refrigerator?
 - b. Suggest ways in which we can use leftover food.

tomatoes, bread, salt, chocolates, onions, apples, jam, butter, book, milk, bat, eggs, lemon, red chillies, tea, wheat, capsicum, mangoes, water, toys



2. Word games are generally used as a source of entertainment as well as are very educational.

Download **Wordscapes** game from the App Store/ Google Play Store. This game will improve your concentration and will enhance your vocabulary. Play, learn and write five new words weekly and frame sentences from them.



3. Time spent with family is a time well spent and the summer vacation can be utilised for the great family bonding. Describe any one favourite activity that you love to do with your family and click your picture while doing it.

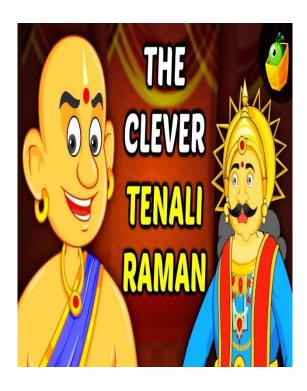


4. Watch the two short stories of 'The Adventures of Tenali Raman'and 'Alice in Wonderland' from the given links:

https://youtu.be/4M2UcT3c-HA

https://youtu.be/GhD54ftBFFM

Choose any two favourite characters from the stories and write few lines about them.





Art Integrated Activity

5. Draw five trains each of **Statements**, **Requests**, **Exclamations**, **Questions** and **Commands** on A4 size sheets. Write examples of these types of sentences in their compartments.



हिंदी

- क. दिए गए विषयों पर पंक्तियाँ लिखें।
 - 1.ई-शिक्षा का महत्व
 - 2.स्वच्छ भारत अभियान
 - 3.कोरोना काल में कैसे बिताई मैंने गर्मी की छुट्टियाँ





ख. 'बचपन हमेशा नटखटपन से भरा होता है' श्री कृष्ण का बालपन उसका एक उदाहरण है । दी गई कहानी को सुनकर श्री कृष्ण के विषय में अपने शब्दों में कुछ पंक्तियाँ लिखें I

https://youtu.be/JQsHhSi4jHw



मात्राओं का ज्ञान

ग. दिए गए स्वरों की मात्रा लिख कर प्रत्येक मात्रा के पाँच-पाँच शब्द बनाइए I

	Ι	T		
आ				
इ				
ई				
उ				
ऊ				
ए				
ऐ				
ओ				
औ				

घ. दिए गए संकेतों के आधार पर चित्र की सहायता से कहानी लिखें।

सहायक शब्द - एक लोमड़ी , शिकार की खोज , जंगल में खोजती रही , अंगूरों के गुच्छे , मुँह में पानी , ऊँचाई पर छलाँग लगाई , काफी कोशिश , अंगूर खट्टे हैं



कलात्मक अभिव्यक्ति

ड. त्योहार हमारे जीवन में नई चेतना और उमंग भर देते हैं।

भारत के राष्ट्रीय त्योहारों के चित्र बनाकर या चिपकाकर अपने शब्दों में उनका वर्णन करें।

MATHEMATICS

1. Learning tables at your fingertips!

https://youtu.be/fYd_fqTpBfk

Use the above link to learn tables (2 to 10) through easy mathematics tricks. Also write these tables learnt on A4 sized sheets.

2. A Place Value Party

Form a 4- digit number.

Instructions:

*Roll a dice. Repeat this three more times and keep writing the digits. You should now have a 4-digit number.

Th	H	T	0

Number:

Odd or Even:

Expanded Form:

3. Knowing the numbers

Arya scored 4364 points playing a game. Ravi scored 2623 points. Niketan scored 2610 points. Which lists these numbers in order from least to greatest? (Choose the correct answer)

a) 4364	2623	2610
b) 2623	2610	4364
c) 4364	2610	2623
d) 2610	2623	4364

Art Integrated Activities

4. Symmetrical Paper Masks Activity



Procedure:

Take a chart paper and fold it along the middle. On one side draw the half of the face. Cut it out using a pair of scissors. Open the fold and draw eyes, nose and ears. Colour your mask and tie a rubber band on its back. Your mask is ready. Visit the link given below to get more ideas about mask making.

https://www.youtube.com/watch?v=N1dXIlvzQL8

You can choose any face as per your creativity

5. Mathematics is Fun

Transport has played an important role in human civilization. Transportation is the means to carry people and goods from one place to another. If the present means of transportation were not developed the situation of the world would have been different.

In the future world, we may have flying cars or cars that move on water. Do the following activities:-

Use your imagination and design any vehicle for the future. Draw the vehicle creatively using numbers.

- a. Add up the digits in the number that you used in the drawing.
- b. Write the number name of the number you have formed.
- c. Draw abacus for the number you have formed.

You can refer to the link given below and draw something unique.

https://youtu.be/jvHuR6dfrlk

ENVIRONMENTAL STUDIES

USE YOUR SENSE ORGANS

- 1. Ask an elder to help you make popcorn. Observe and write the functions of the given sense organs while preparing and relishing the dish.
 - a. Eyes
- c. Nose
- b. Tongue
- d. Ears
- 2. Watch the given link https://youtu.be/c0qOYZXPIac related to the movement of animals and answer the following questions.



- a. Name the fastest running animal on earth.
- b. Name a bird which can walk, swim but cannot fly.
- c. How do rabbits move?
- d. Name the organs used by fish to move.
- e. Name any two animals that can live on land and water.



- 3. Suppose a vegetable vendor came in your society without wearing a mask. Will you buy the vegetables from him? How will you convince the vendor to wear the mask? Also write few more precautions one should take to prevent COVID 19.
- 4. Name the types of family. Write the type of family you live in. Then take the cut outs of the hand prints of your family members and paste them to make a beautiful family tree on a coloured sheet .



Art Integrated Activity

5. Sikkim is one such scenic state of India. The beauty of Sikkim is breathtaking. Watch the short documentary on Sikkim by clicking at the given link https://youtu.be/KxquwL2Vmxs and make a beautiful tour guide highlighting its famous tourist places and the monasteries with pictures. Give a catchy name to your tour guide.

GENERAL KNOWLEDGE

1. A newspaper is a periodical publication containing written information about current events and is often typed in with black ink with a white or grey background. Let's enjoy our summer vacation by making a colourful newspaper (4-5 pages) of our own.

You can collect/ paste pictures and write information about

- a. Tourist places
- b. My Role Model
- c. Moral value-based stories
- d. News
- 2. Celebration of 'World Environment Day' comes with a promise to save our environment and the world. The need of the hour is to have an ecofriendly environment. For a number of years many people or activists are working towards this. Watch this video and write down ten ways to protect the environment https://youtu.be/X2YgM1Zw4_E
- WORLD ENVIRONMENT DAY

- 3. Learn the Current Affairs done in the class.
- 4. During different times of the year, we see various types of birds visiting our neighbourhood. Many people enjoy watching them and are known as bird watchers but people who study them are known by different names. What are these people called? Some birds travel to very far off places in order to survive too. What is this called? Name ten birds which do so and draw/paste their pictures.





Art Integrated Activity

5. Create a planter using any old can or plastic bottles and decorate with any recycled materials. Some of the examples are given below.













COMPUTER SCIENCE

1. Using MS Paint, draw computer output devices and name them. Find below YouTube links for your reference:

https://youtu.be/J6RgvhcBbVY



- 2. Make a table on computer hardware devices, include information about:
 - a. Devices Name.
 - b. What the device does.
- 3. Using WordPad, Solve this addition problem: 15 + 5 =? Find Input, Process and Output.
- 4. Using WordPad, Solve this subtration problem: 15 5 =? Find Input, Process and Output.

https://youtu.be/fth9kQL2XgE

Find below YouTube links for your reference:

Art Integrated Activities

- 5. Draw or paste the icons of some apps that you see on your Smartphones and write the name of the apps.
- 6. Draw the given picture in MS Paint and do the following steps:
 - a. Select image using selection tool.
 - b. Use Copy and paste option to create two images.
 - c. Zoom image to 100%.
 - d. Fill the appropriate colours.

Find below the YouTube link for your reference to make school bus scene.

 $\underline{https://youtu.be/OipQ1dK0uDw}$



ART EDUCATION

Make a beautiful 'Wind chime' by using different pastel sheets or waste cards.

You need coloured markers, Fevicol and thread also.

Kindly follow the steps given in the pictures. You can create your own design also.











